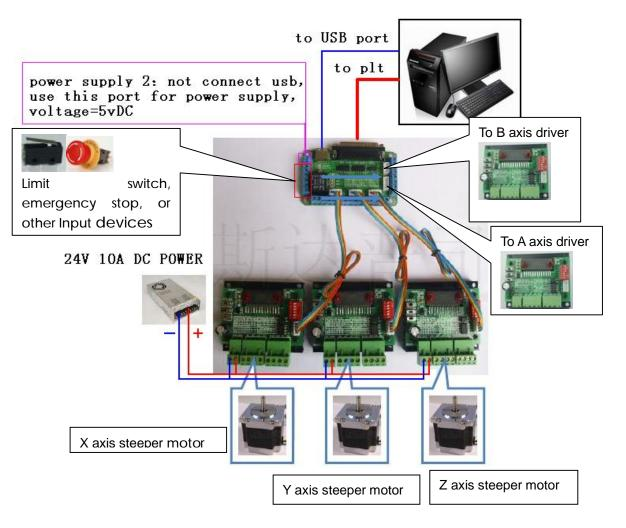
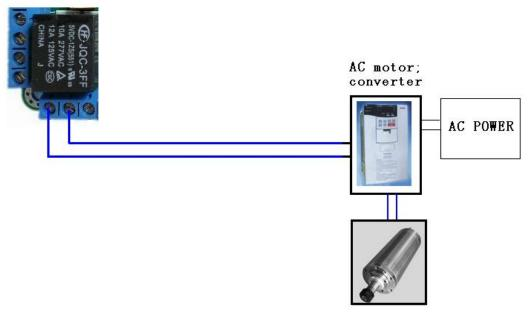
$I \searrow$ electric drawing:



 $\mathrm{II}: \ \text{the usage of relay}:$




spindle motor

The relay is like switch , it could be controlled by code M3 M5,

M3 relay connect,m5 relay open;

note: first you should config mach3 correct!

 III_{\sim} input signal port:



note: first you should config mach3 correct!